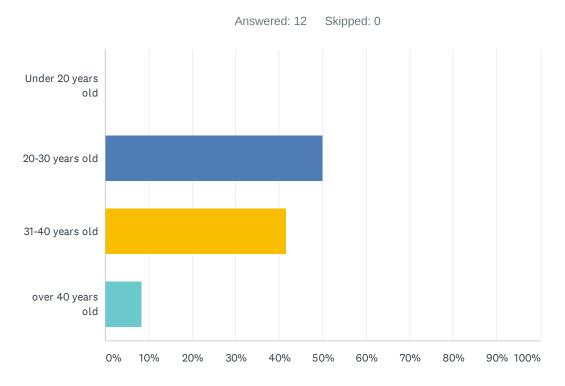
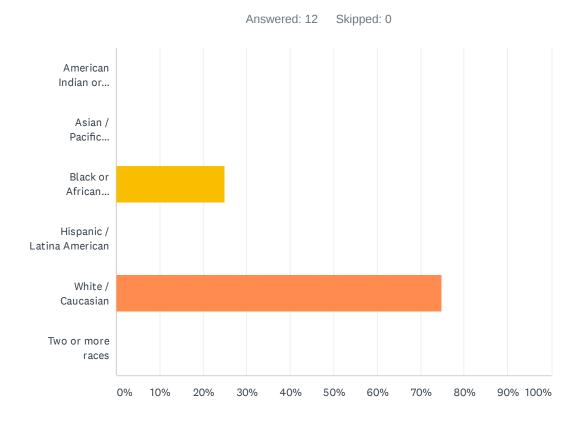
Q1 Please select your age category (optional)



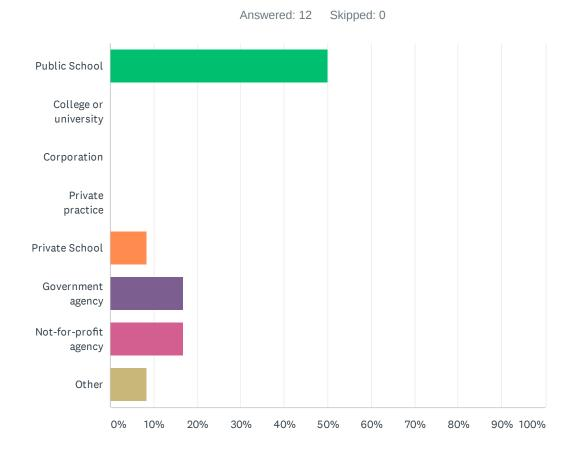
ANSWER CHOICES	RESPONSES	
Under 20 years old	0.00%	0
20-30 years old	50.00%	6
31-40 years old	41.67%	5
over 40 years old	8.33%	1
TOTAL		12

Q2 Which race/ethnicity best describes you? (Please choose only one.) (optional)



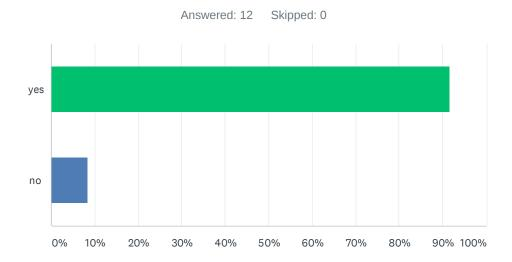
ANSWER CHOICES	RESPONSES	
American Indian or Alaskan Native	0.00%	0
Asian / Pacific Islander	0.00%	0
Black or African American	25.00%	3
Hispanic / Latina American	0.00%	0
White / Caucasian	75.00%	9
Two or more races	0.00%	0
TOTAL		12

Q3 Which of the following describes your current place of employment?



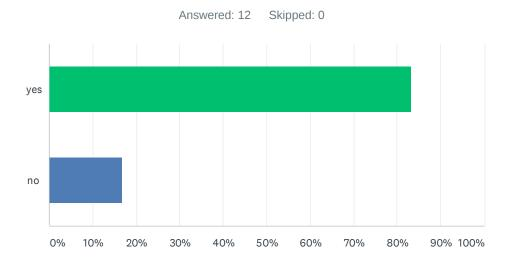
ANSWER CHOICES	RESPONSES	
Public School	50.00%	6
College or university	0.00%	0
Corporation	0.00%	0
Private practice	0.00%	0
Private School	8.33%	1
Government agency	16.67%	2
Not-for-profit agency	16.67%	2
Other	8.33%	1
TOTAL		12

Q4 Did you actively seek employment after graduation as a school counselor or a related occupation?



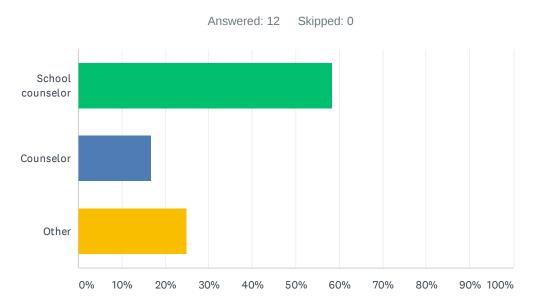
ANSWER CHOICES	RESPONSES	
yes	91.67%	11
no	8.33%	1
TOTAL		12

Q5 Did you obtain employment as a school counselor or related occupation within six (6) months of graduation?



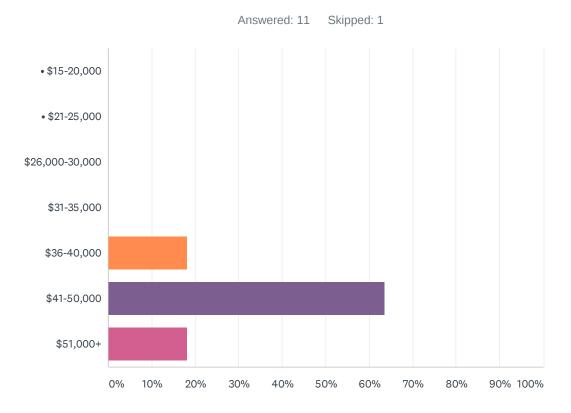
ANSWER CHOICES	RESPONSES	
yes	83.33%	10
no	16.67%	2
TOTAL		12

Q6 What is your current job title?



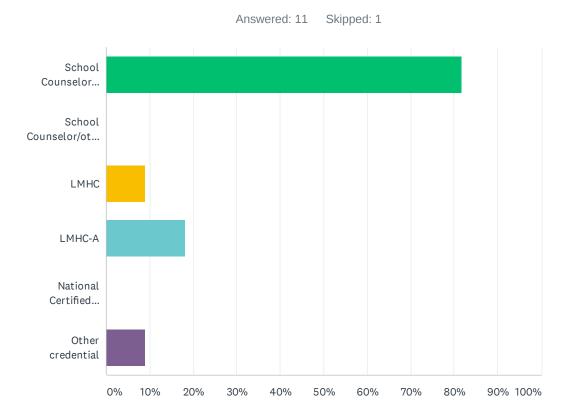
ANSWER CHOICES	RESPONSES	
School counselor	58.33%	7
Counselor	16.67%	2
Other	25.00%	3
TOTAL		12

Q7 What was your initial, post-graduation salary?



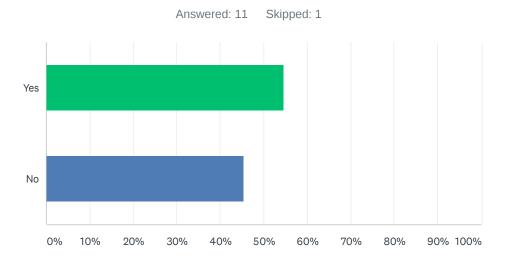
ANSWER CHOICES	RESPONSES	
• \$15-20,000	0.00%	0
• \$21-25,000	0.00%	0
\$26,000-30,000	0.00%	0
\$31-35,000	0.00%	0
\$36-40,000	18.18%	2
\$41-50,000	63.64%	7
\$51,000+	18.18%	2
TOTAL		11

Q8 What professional certifications and/or licenses do you currently hold?



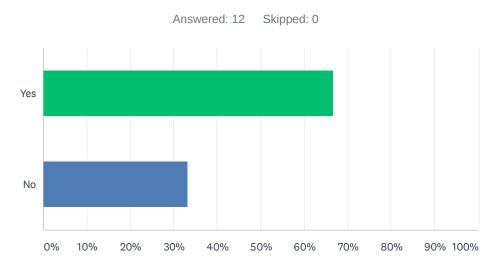
ANSWER CHOICES	RESPONSES	
School Counselor (Student Services Personnel)/IN	81.82%	9
School Counselor/other state	0.00%	0
LMHC	9.09%	1
LMHC-A	18.18%	2
National Certified Counselor	0.00%	0
Other credential	9.09%	1
Total Respondents: 11		

Q9 Do you currently receive supervision for your counseling work?



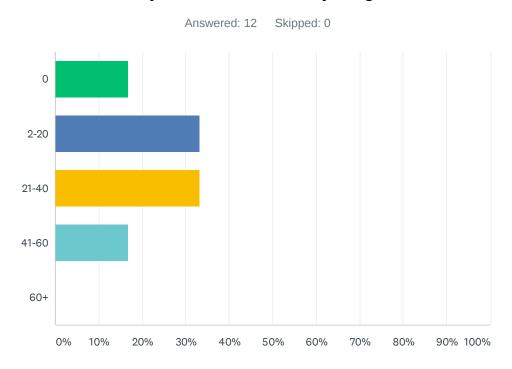
ANSWER CHOICES	RESPONSES	
Yes	54.55%	6
No	45.45%	5
TOTAL		11

Q10 Do you regularly attend counseling professional conferences/workshops?



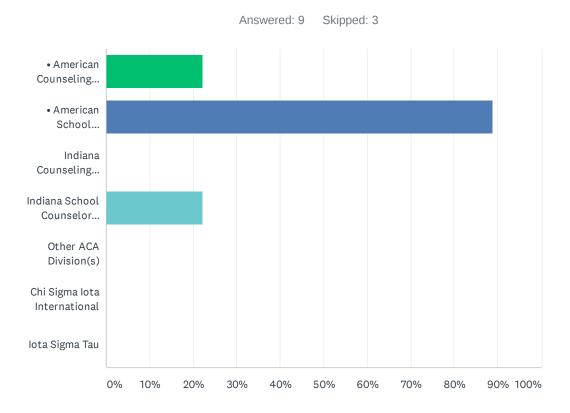
ANSWER CHOICES	RESPONSES	
Yes	66.67%	8
No	33.33%	4
TOTAL		12

Q11 How many Continuing Education Units (CEUs)/Professional Growth Points have you earned since you graduated?



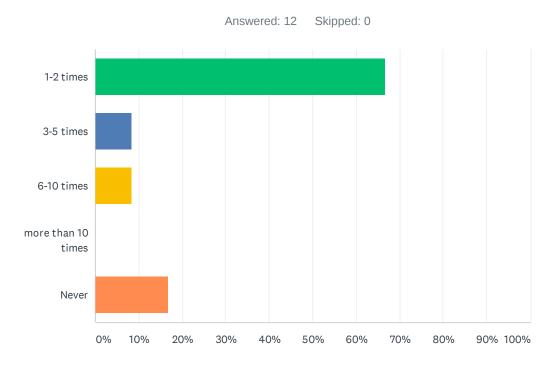
ANSWER CHOICES	RESPONSES	
0	16.67%	2
2-20	33.33%	4
21-40	33.33%	4
41-60	16.67%	2
60+	0.00%	0
TOTAL		12

Q12 Do you currently belong to the following organizations? (Check all that apply)



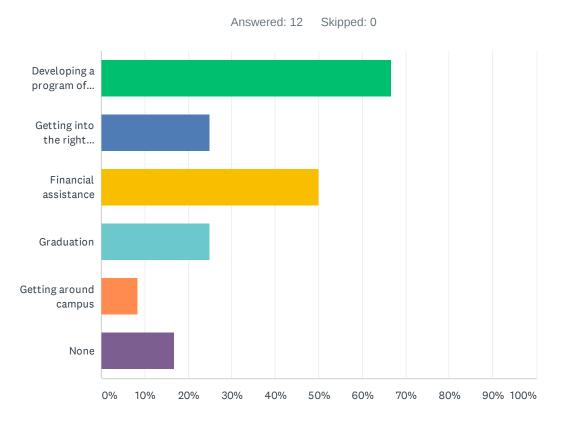
ANSWER CHOICES	RESPONSES	
American Counseling Association	22.22%	2
American School Counselor Association	88.89%	8
Indiana Counseling Association	0.00%	0
Indiana School Counselor Association	22.22%	2
Other ACA Division(s)	0.00%	0
Chi Sigma lota International	0.00%	0
lota Sigma Tau	0.00%	0
Total Respondents: 9		

Q13 How often did you meet with your advisor during your studies?



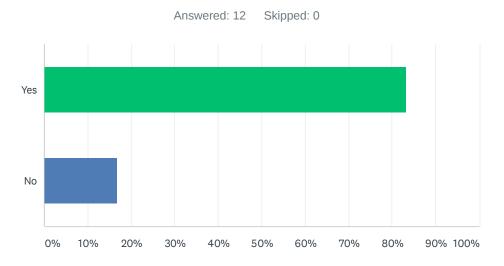
ANSWER CHOICES	RESPONSES	
1-2 times	66.67%	8
3-5 times	8.33%	1
6-10 times	8.33%	1
more than 10 times	0.00%	0
Never	16.67%	2
TOTAL		12

Q14 What areas of your university advising needed to be improved? (Check all that apply)



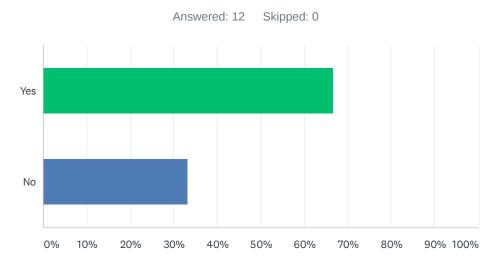
ANSWER CHOICES	RESPONSES	
Developing a program of study	66.67%	8
Getting into the right classes	25.00%	3
Financial assistance	50.00%	6
Graduation	25.00%	3
Getting around campus	8.33%	1
None	16.67%	2
Total Respondents: 12		

Q15 In general, were the lectures and class activities presented by the program faculty well-organized and designed to facilitate the understanding of subjects?



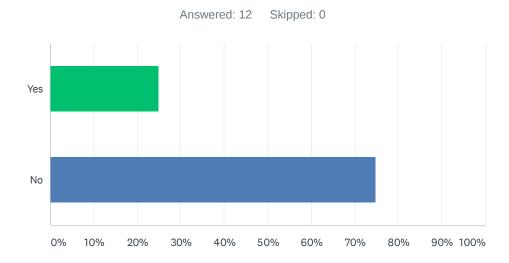
ANSWER CHOICES	RESPONSES	
Yes	83.33%	10
No	16.67%	2
TOTAL		12

Q16 Did the program prepare you to use technology effectively and efficiently to plan, organize, implement and evaluate a comprehensive school counseling program?



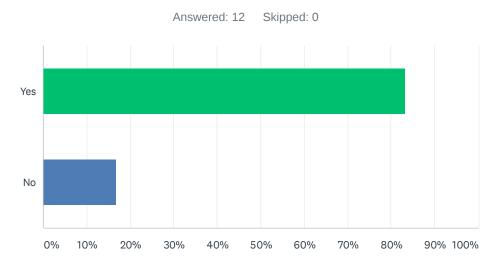
ANSWER CHOICES	RESPONSES	
Yes	66.67%	8
No	33.33%	4
TOTAL		12

Q17 Did the program help you become more knowledgeable about various computer-based guidance and information systems as well as technology to assist individuals with career planning?



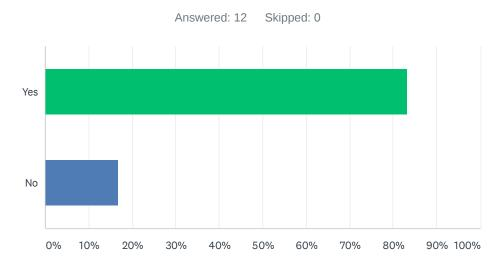
ANSWER CHOICES	RESPONSES	
Yes	25.00%	3
No	75.00%	9
TOTAL		12

Q18 Do you understand the legal and ethical nature of working in technological society?



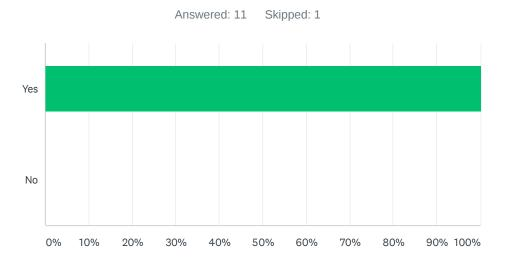
ANSWER CHOICES	RESPONSES	
Yes	83.33%	10
No	16.67%	2
TOTAL		12

Q19 Did you have opportunities to work with diverse populations (including English language learners and students with exceptionalities) during your field experience?



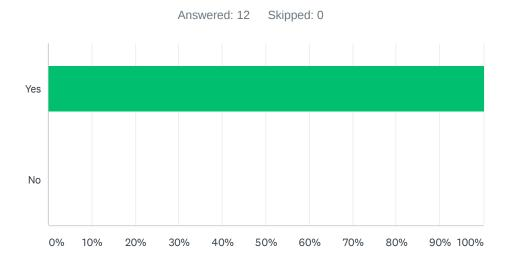
ANSWER CHOICES	RESPONSES	
Yes	83.33%	10
No	16.67%	2
TOTAL		12

Q20 Do you have the knowledge and skills to establish a school/work place climate that values diverse representation and diverse perspectives (e.g., racial, ethnic, gender, nationality, etc.)?



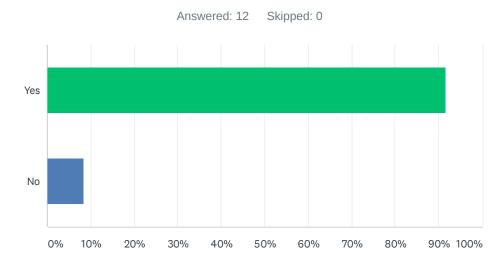
ANSWER CHOICES	RESPONSES	
Yes	100.00%	11
No	0.00%	0
TOTAL		11

Q21 Do you incorporate racial/cultural perspectives into your counseling?



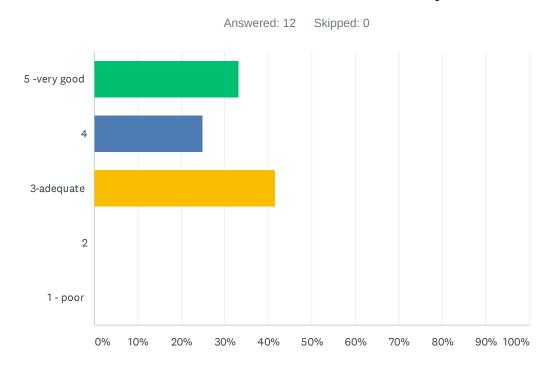
ANSWER CHOICES	RESPONSES	
Yes	100.00%	12
No	0.00%	0
TOTAL		12

Q22 Do you know how to develop a plan to improve practices that positively and inclusively effects all students and families?



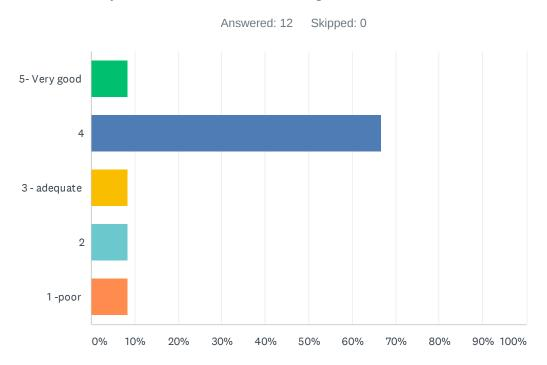
ANSWER CHOICES	RESPONSES	
Yes	91.67%	11
No	8.33%	1
TOTAL		12

Q23 Building the understanding of the proficiency needed to reach all students and families inclusively



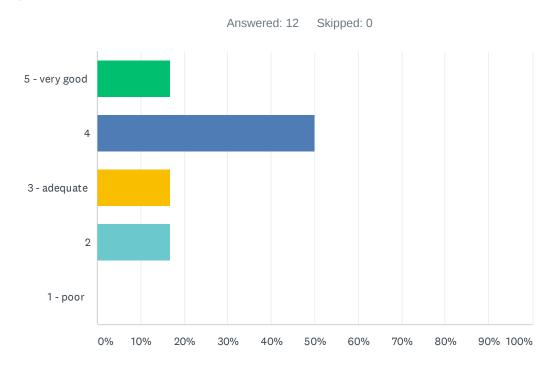
ANSWER CHOICES	RESPONSES	
5 -very good	33.33%	4
4	25.00%	3
3-adequate	41.67%	5
2	0.00%	0
1 - poor	0.00%	0
TOTAL		12

Q24 Academic/professional knowledge about the field of counseling



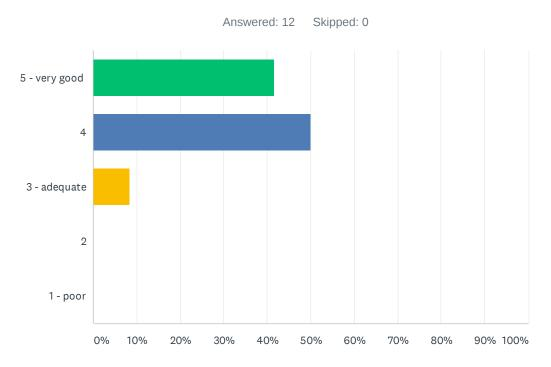
ANSWER CHOICES	RESPONSES	
5- Very good	8.33%	1
4	66.67%	8
3 - adequate	8.33%	1
2	8.33%	1
1 -poor	8.33%	1
TOTAL		12

Q25 Professional skills needed to be an effective counselor



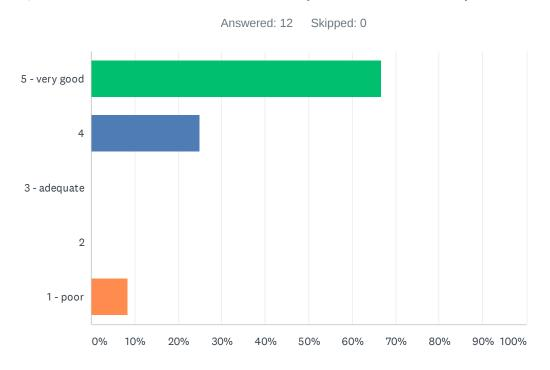
ANSWER CHOICES	RESPONSES	
5 - very good	16.67%	2
4	50.00%	6
3 - adequate	16.67%	2
2	16.67%	2
1 - poor	0.00%	0
TOTAL	1	12

Q26 The supervised, field-based experiences (i.e., practicum/ internship)



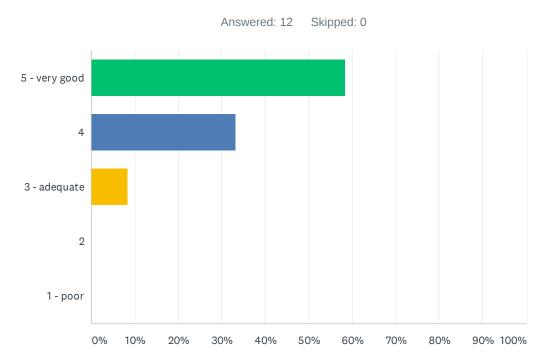
ANSWER CHOICES	RESPONSES	
5 - very good	41.67%	j
4	50.00%	j
3 - adequate	8.33%	
2	0.00%)
1 - poor	0.00%)
TOTAL	12	<u>,</u>

Q27 The sites available for supervised field experiences



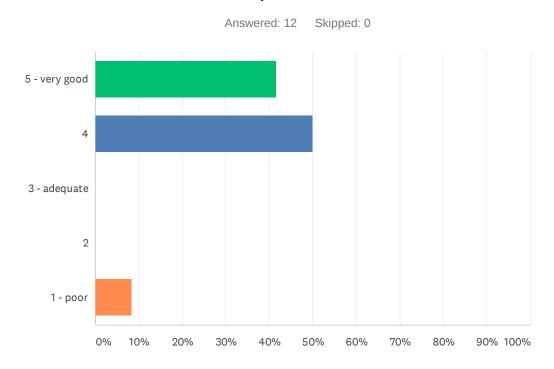
ANSWER CHOICES	RESPONSES	
5 - very good	66.67%	8
4	25.00%	3
3 - adequate	0.00%	0
2	0.00%	0
1 - poor	8.33%	1
TOTAL		12

Q28 The site supervisors for supervised field experiences



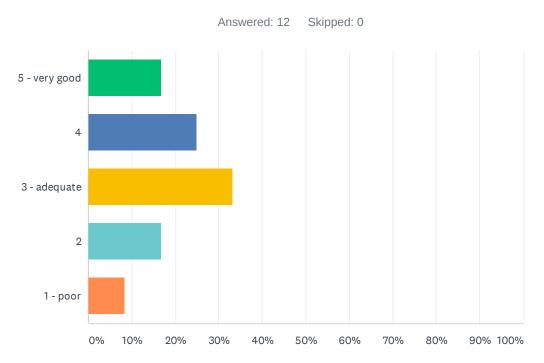
ANSWER CHOICES	RESPONSES	
5 - very good	58.33%	7
4	33.33%	4
3 - adequate	8.33%	1
2	0.00%	0
1 - poor	0.00%	0
TOTAL		12

Q29 The faculty supervisors for field experience courses and group supervision



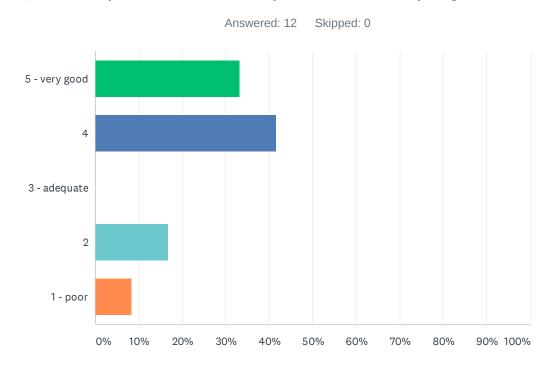
ANSWER CHOICES	RESPONSES	
5 - very good	41.67%	5
4	50.00%	6
3 - adequate	0.00%	0
2	0.00%	0
1 - poor	8.33%	1
TOTAL		12

Q30 The instructional classroom (i.e., effectiveness)



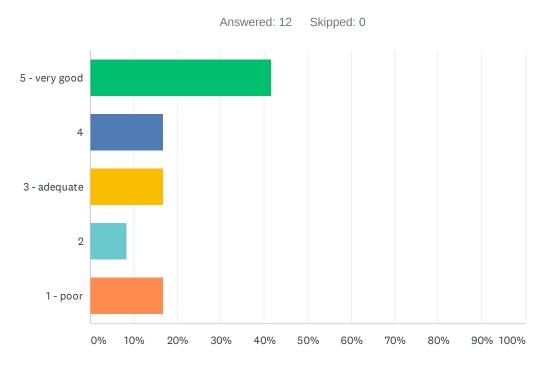
ANSWER CHOICES	RESPONSES	
5 - very good	16.67%	2
4	25.00%	3
3 - adequate	33.33%	4
2	16.67%	2
1 - poor	8.33%	1
TOTAL		12

Q31 The professional competence of the program faculty



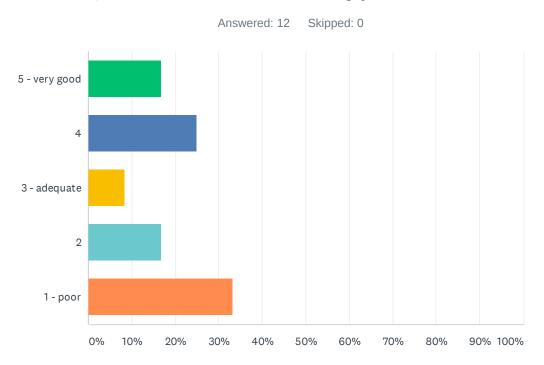
ANSWER CHOICES	RESPONSES	
5 - very good	33.33%	4
4	41.67%	5
3 - adequate	0.00%	0
2	16.67%	2
1 - poor	8.33%	1
TOTAL		12

Q32 The accessibility/availability of the program faculty



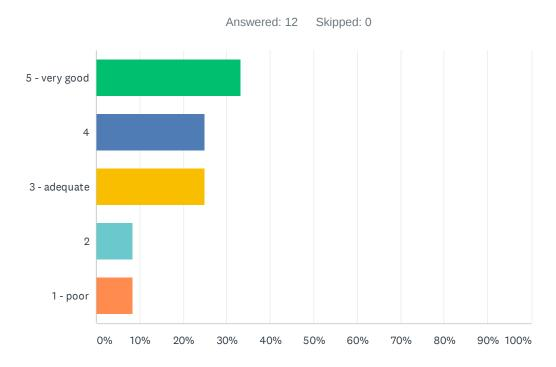
ANSWER CHOICES	RESPONSES	
5 - very good	41.67%	5
4	16.67%	2
3 - adequate	16.67%	2
2	8.33%	1
1 - poor	16.67%	2
TOTAL		12

Q33 The academic advising you received



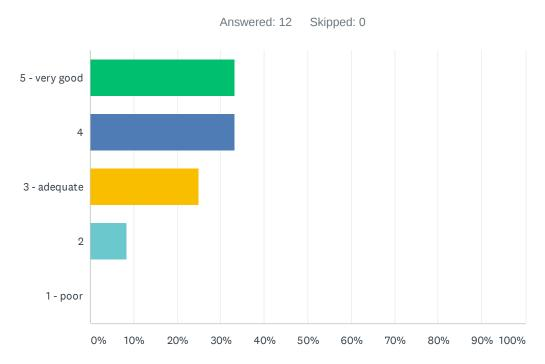
ANSWER CHOICES	RESPONSES	
5 - very good	16.67%	2
4	25.00%	3
3 - adequate	8.33%	1
2	16.67%	2
1 - poor	33.33%	4
TOTAL		12

Q34 The facilities and resources available for the program



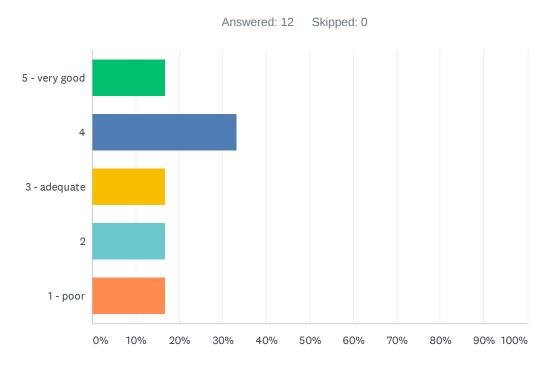
ANSWER CHOICES	RESPONSES	
5 - very good	33.33%	4
4	25.00%	3
3 - adequate	25.00%	3
2	8.33%	1
1 - poor	8.33%	1
TOTAL		12

Q35 The faculty as mentors to you



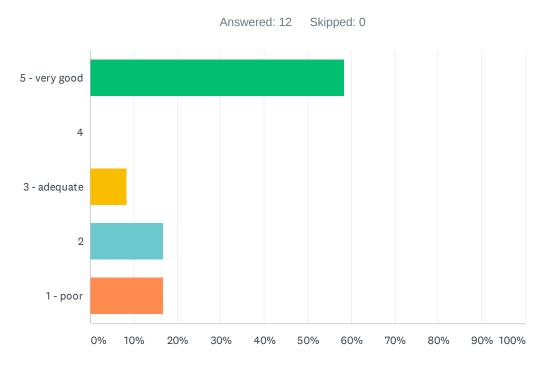
ANSWER CHOICES	RESPONSES	
5 - very good	33.33%	4
4	33.33%	4
3 - adequate	25.00%	3
2	8.33%	1
1 - poor	0.00%	0
TOTAL		12

Q36 The in-program student evaluation procedures



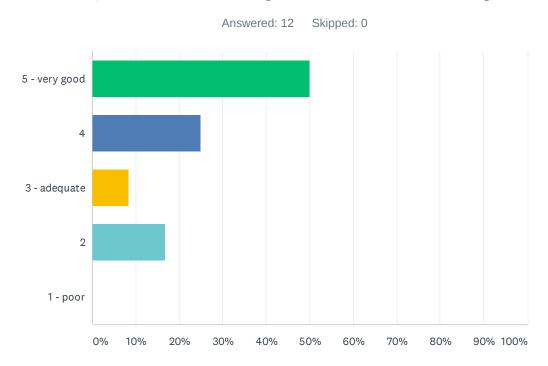
ANSWER CHOICES	RESPONSES	
5 - very good	16.67%	2
4	33.33%	4
3 - adequate	16.67%	2
2	16.67%	2
1 - poor	16.67%	2
TOTAL		12

Q37 The duration (i.e., academic length) of the program



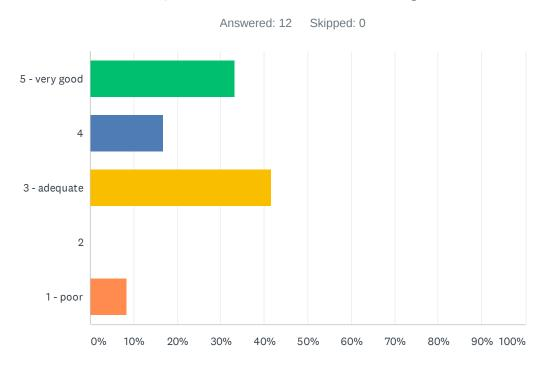
ANSWER CHOICES	RESPONSES	
5 - very good	58.33%	7
4	0.00%	0
3 - adequate	8.33%	1
2	16.67%	2
1 - poor	16.67%	2
TOTAL		12

Q38 Ethical and legal issues in counseling



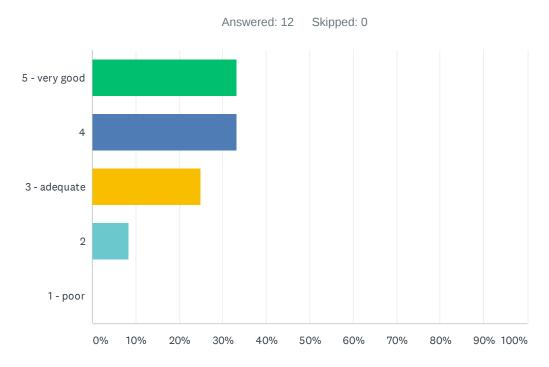
ANSWER CHOICES	RESPONSES	
5 - very good	50.00%	6
4	25.00%	3
3 - adequate	8.33%	1
2	16.67%	2
1 - poor	0.00%	0
TOTAL		12

Q39 Theories of counseling



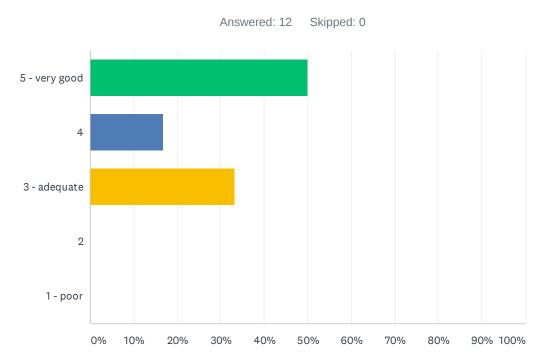
ANSWER CHOICES	RESPONSES	
5 - very good	33.33%	4
4	16.67%	2
3 - adequate	41.67%	5
2	0.00%	0
1 - poor	8.33%	1
TOTAL		12

Q40 Small group dynamics and counseling



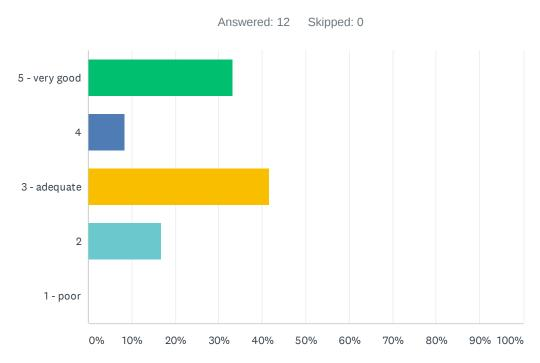
ANSWER CHOICES	RESPONSES	
5 - very good	33.33%	4
4	33.33%	4
3 - adequate	25.00%	3
2	8.33%	1
1 - poor	0.00%	0
TOTAL		12

Q41 Multicultural counseling



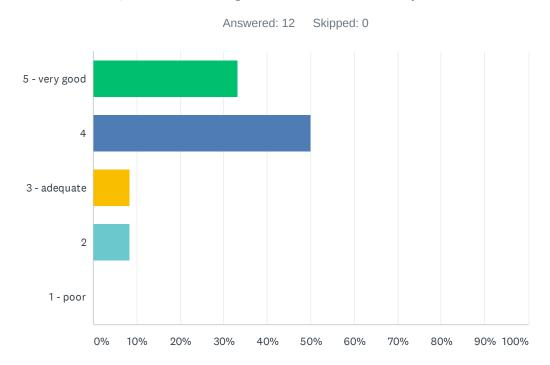
ANSWER CHOICES	RESPONSES	
5 - very good	50.00%	6
4	16.67%	2
3 - adequate	33.33%	4
2	0.00%	0
1 - poor	0.00%	0
TOTAL		12

Q42 Career and lifestyle counseling



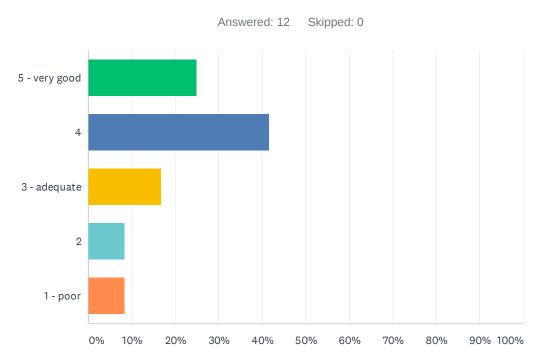
ANSWER CHOICES	RESPONSES	
5 - very good	33.33%	4
4	8.33%	1
3 - adequate	41.67%	5
2	16.67%	2
1 - poor	0.00%	0
TOTAL		12

Q43 Human growth and development



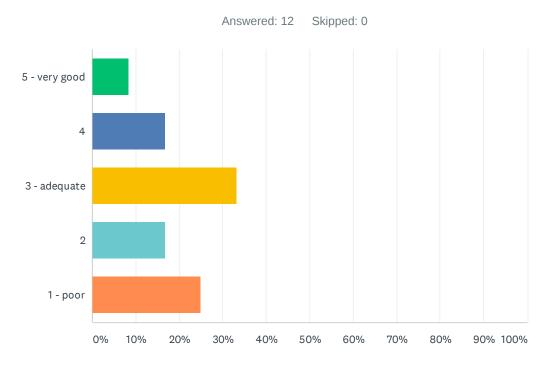
ANSWER CHOICES	RESPONSES	
5 - very good	33.33%	4
4	50.00%	6
3 - adequate	8.33%	1
2	8.33%	1
1 - poor	0.00%	0
TOTAL		12

Q44 Professional credentialing



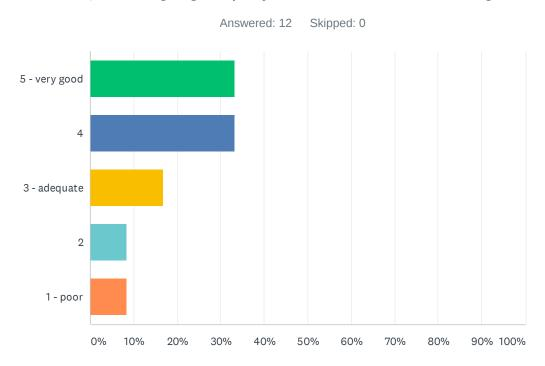
ANSWER CHOICES	RESPONSES	
5 - very good	25.00%	3
4	41.67%	5
3 - adequate	16.67%	2
2	8.33%	1
1 - poor	8.33%	1
TOTAL		12

Q45 Standardized (i.e., group) testing



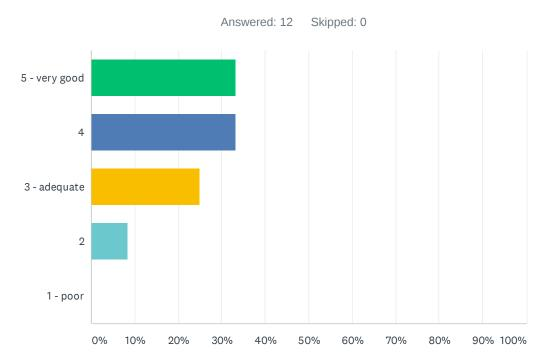
ANSWER CHOICES	RESPONSES	
5 - very good	8.33%	1
4	16.67%	2
3 - adequate	33.33%	4
2	16.67%	2
1 - poor	25.00%	3
TOTAL		12

Q46 Large group dynamics and counseling



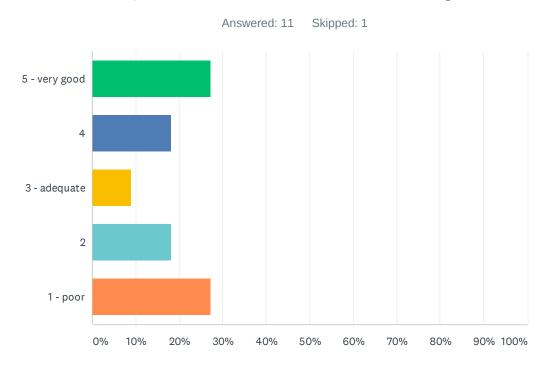
ANSWER CHOICES	RESPONSES	
5 - very good	33.33%	4
4	33.33%	4
3 - adequate	16.67%	2
2	8.33%	1
1 - poor	8.33%	1
TOTAL		12

Q47 Consultation



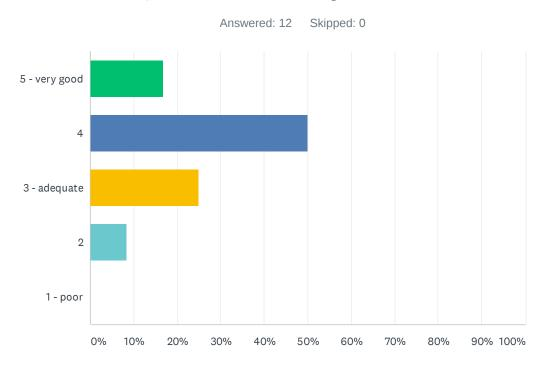
ANSWER CHOICES	RESPONSES	
5 - very good	33.33%	4
4	33.33%	4
3 - adequate	25.00%	3
2	8.33%	1
1 - poor	0.00%	0
TOTAL		12

Q48 Crisis intervention/counseling



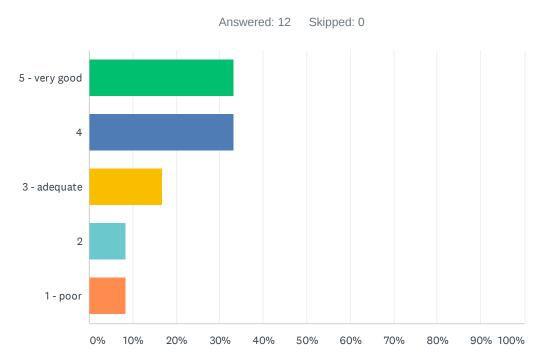
ANSWER CHOICES	RESPONSES	
5 - very good	27.27%	3
4	18.18%	2
3 - adequate	9.09%	1
2	18.18%	2
1 - poor	27.27%	3
TOTAL		11

Q49 Professional organizations



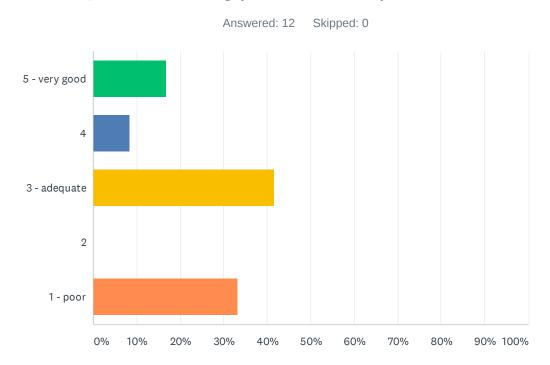
ANSWER CHOICES	RESPONSES	
5 - very good	16.67%	2
4	50.00%	6
3 - adequate	25.00%	3
2	8.33%	1
1 - poor	0.00%	0
TOTAL		12

Q50 Program evaluation



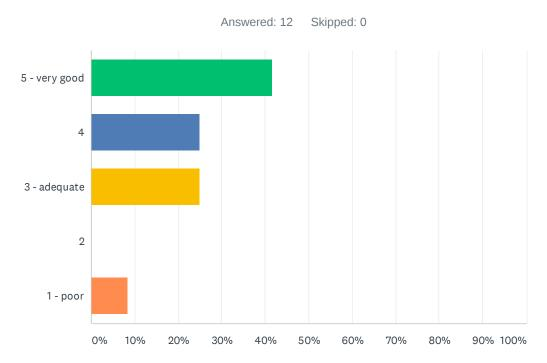
ANSWER CHOICES	RESPONSES	
5 - very good	33.33%	4
4	33.33%	4
3 - adequate	16.67%	2
2	8.33%	1
1 - poor	8.33%	1
TOTAL		12

Q51 Counseling persons with special needs



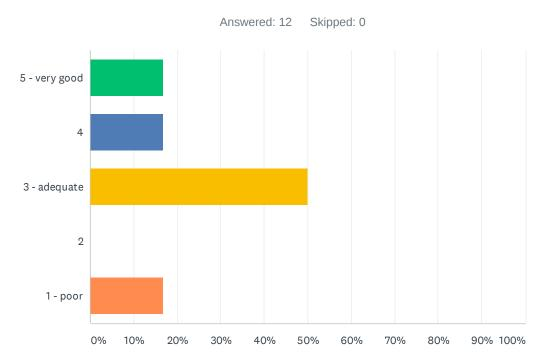
ANSWER CHOICES	RESPONSES	
5 - very good	16.67%	2
4	8.33%	1
3 - adequate	41.67%	5
2	0.00%	0
1 - poor	33.33%	4
TOTAL		12

Q52 Case conceptualization



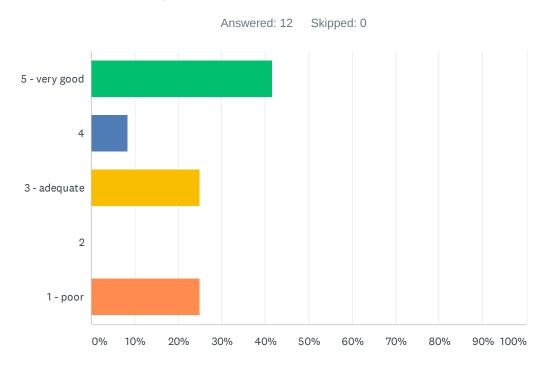
ANSWER CHOICES	RESPONSES	
5 - very good	41.67%	5
4	25.00%	3
3 - adequate	25.00%	3
2	0.00%	0
1 - poor	8.33%	1
TOTAL		12

Q53 Accountability procedures



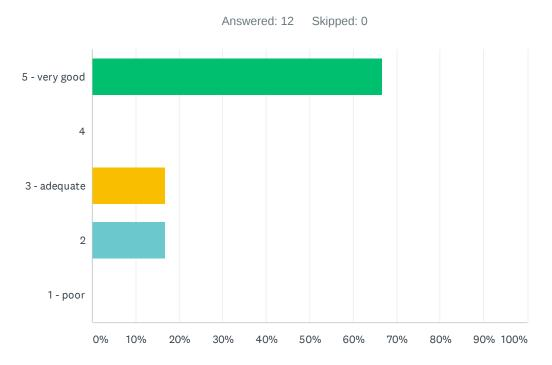
ANSWER CHOICES	RESPONSES	
5 - very good	16.67%	2
4	16.67%	2
3 - adequate	50.00%	6
2	0.00%	0
1 - poor	16.67%	2
TOTAL		12

Q54 Research and statistics



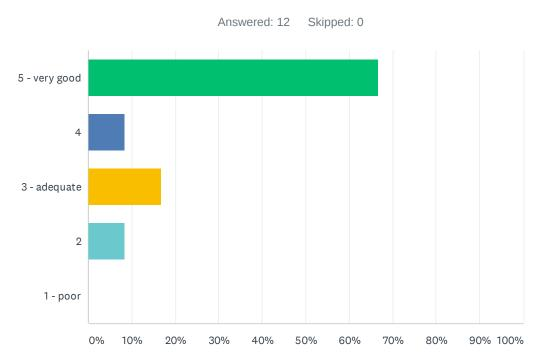
ANSWER CHOICES	RESPONSES	
5 - very good	41.67%	5
4	8.33%	1
3 - adequate	25.00%	3
2	0.00%	0
1 - poor	25.00%	3
TOTAL		12

Q55 Individual counseling



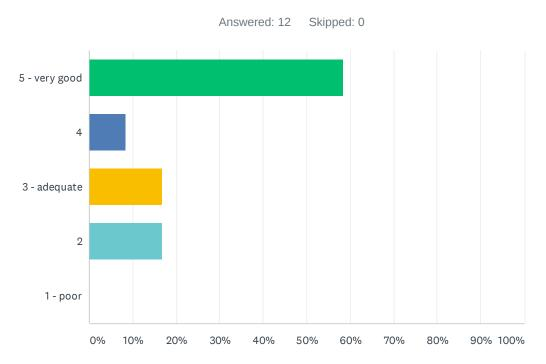
ANSWER CHOICES	RESPONSES	
5 - very good	66.67%	8
4	0.00%	0
3 - adequate	16.67%	2
2	16.67%	2
1 - poor	0.00%	0
TOTAL		12

Q56 Small group counseling



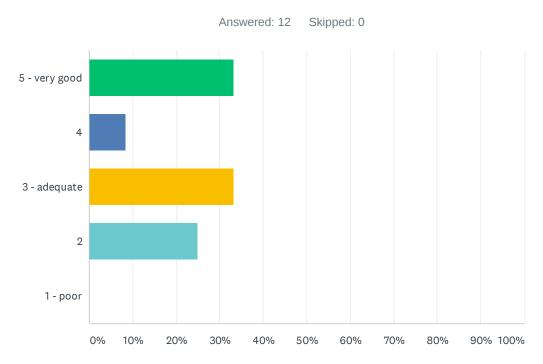
ANSWER CHOICES	RESPONSES	
5 - very good	66.67%	8
4	8.33%	1
3 - adequate	16.67%	2
2	8.33%	1
1 - poor	0.00%	0
TOTAL		12

Q57 Multicultural counseling



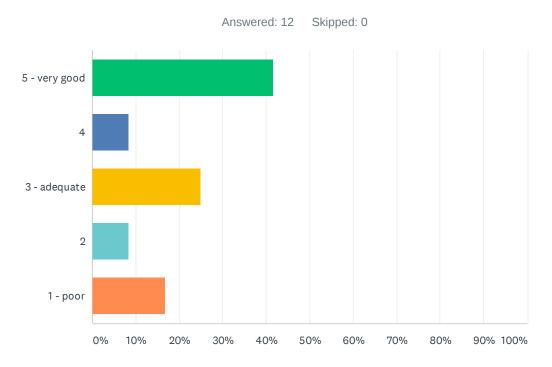
ANSWER CHOICES	RESPONSES	
5 - very good	58.33%	7
4	8.33%	
3 - adequate	16.67%	<u>)</u>
2	16.67%)
1 - poor	0.00%)
TOTAL	12	<u> </u>

Q58 Career and lifestyle counseling



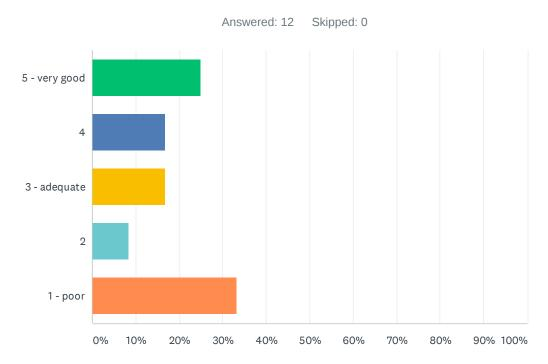
ANSWER CHOICES	RESPONSES	
5 - very good	33.33%	4
4	8.33%	1
3 - adequate	33.33%	4
2	25.00%	3
1 - poor	0.00%	0
TOTAL		12

Q59 Large group counseling/guidance skills



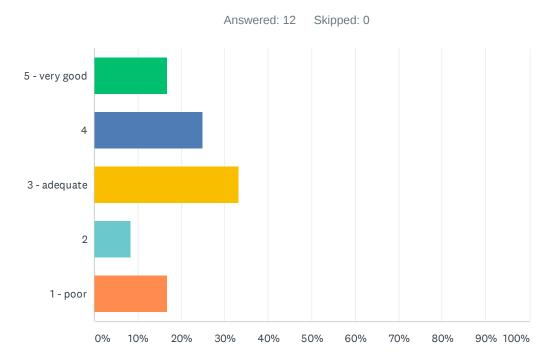
ANSWER CHOICES	RESPONSES	
5 - very good	41.67%	5
4	8.33%	1
3 - adequate	25.00%	3
2	8.33%	1
1 - poor	16.67%	2
TOTAL		12

Q60 Crisis intervention/counseling



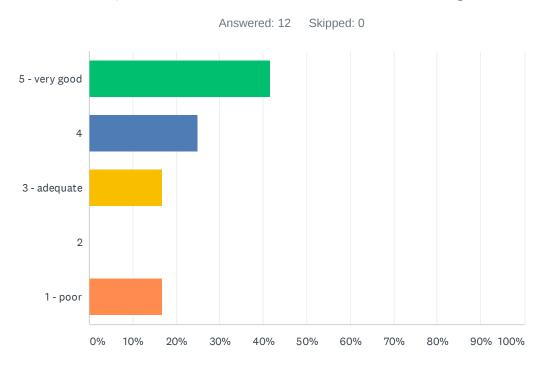
ANSWER CHOICES	RESPONSES	
5 - very good	25.00%	3
4	16.67%	2
3 - adequate	16.67%	2
2	8.33%	1
1 - poor	33.33%	4
TOTAL		12

Q61 Assessment



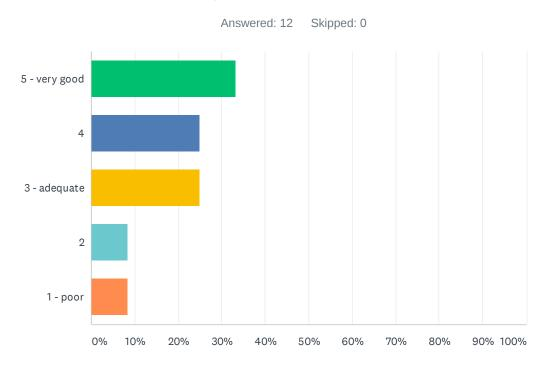
ANSWER CHOICES	RESPONSES	
5 - very good	16.67%	2
4	25.00%	3
3 - adequate	33.33%	4
2	8.33%	1
1 - poor	16.67%	2
TOTAL		12

Q62 Child and adolescent counseling



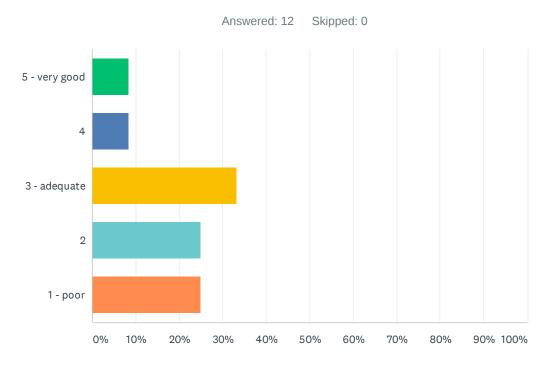
ANSWER CHOICES	RESPONSES	
5 - very good	41.67%	5
4	25.00%	3
3 - adequate	16.67%	2
2	0.00%	0
1 - poor	16.67%	2
TOTAL		12

Q63 Consultation



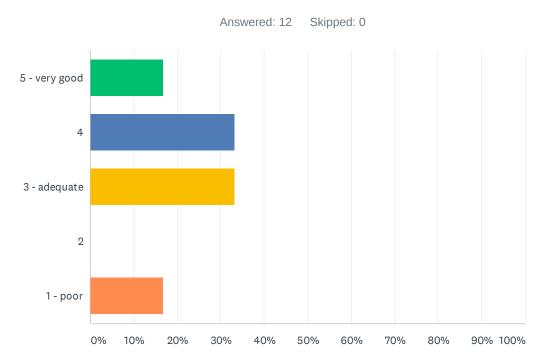
ANSWER CHOICES	RESPONSES	
5 - very good	33.33%	4
4	25.00%	3
3 - adequate	25.00%	3
2	8.33%	1
1 - poor	8.33%	1
TOTAL		12

Q64 Counseling persons with special needs



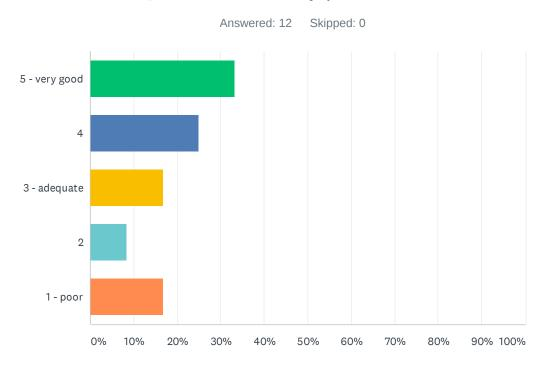
ANSWER CHOICES	RESPONSES	
5 - very good	8.33%	1
4	8.33%	1
3 - adequate	33.33%	4
2	25.00%	3
1 - poor	25.00%	3
TOTAL		12

Q65 Program evaluation



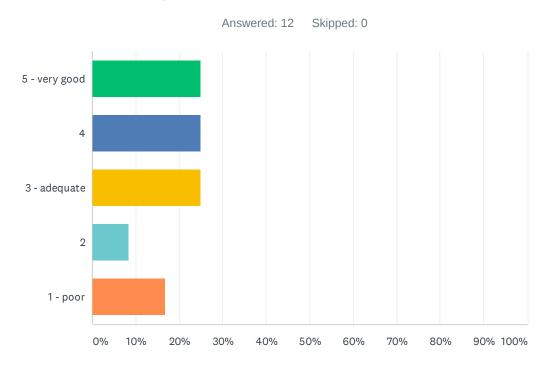
ANSWER CHOICES	RESPONSES	
5 - very good	16.67%	2
4	33.33%	4
3 - adequate	33.33%	4
2	0.00%	0
1 - poor	16.67%	2
TOTAL		12

Q66 Accountability procedures



ANSWER CHOICES	RESPONSES	
5 - very good	33.33%	4
4	25.00%	3
3 - adequate	16.67%	2
2	8.33%	1
1 - poor	16.67%	2
TOTAL		12

Q67 Research and statistics



ANSWER CHOICES	RESPONSES	
5 - very good	25.00%	3
4	25.00%	3
3 - adequate	25.00%	3
2	8.33%	1
1 - poor	16.67%	2
TOTAL		12

Q68 What were the major strengths of the preparation program?

Answered: 9 Skipped: 3

Q69 In what ways could the program have been improved?

Answered: 9 Skipped: 3